

# MINISTRY OF EDUCATION PRIMARY ENGAGEMENT PROGRAMME

## GRADE ONE - TERM 2 SUBJECT: LITERACY WEEK - 4 LESSON 2

Name:	Date:	
	<u> </u>	

**PHONICS** 


**TOPIC**: Long vowel 'o' ('oa' says ō)

FACT/TIP: When two vowels come together the first one says its name

PRACTICE EXAMPLE: oa says /ō/ as in boat

ON YOUR OWN

Look at the pictures below and mark **X** on those that have the long/o/sound in beginning, middle or final position.



#### **VOCABULARY**

**TOPIC: Syllabication** 

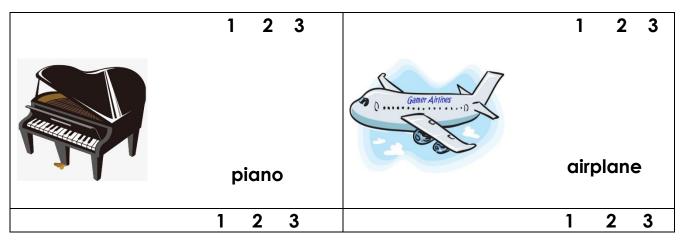
**FACT/TIP:** We can count the number of syllables in a word.

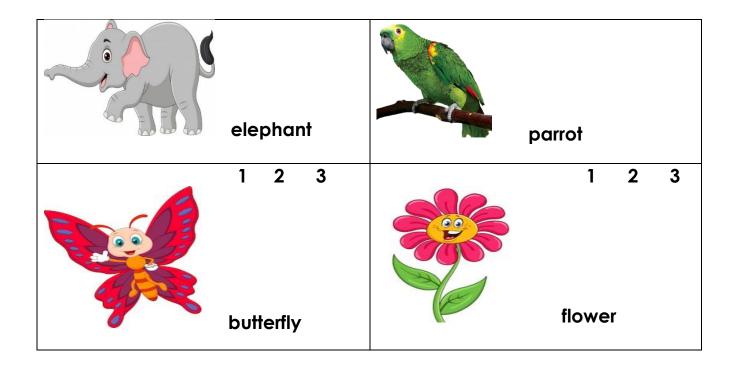
PRACTICE EXAMPLE: How many syllables are in the word children?

Answer: 2

## ON YOUR OWN:

Count the syllables. Circle the number of syllables for each word.





#### COMPREHENSION

**TOPIC: Facts and Details** 

**FACT/TIP:** As we read, we must think about and remember the details of the story. The facts and details help us to understand the story better.

Read and answer the questions.

Dane helped his family load the boat. It took a while. They packed all their camping gears and fishing rods. Dane put his flashlight and snacks in his bag. They all put on their lifejacket. Dane's father drove the boat to the camping site.

## **Questions**

Complete the answers for these questions.

1. What is the name of the boy in the story?

The name of the boy is

•

2. Where is the family going?

The family is going on a

3. How will the family stay safe?

The family will

\_\_\_\_\_